

Addressing Labour Shortages in the Trucking and Logistics Sector CCMTA Annual Meeting 2023

July 17.



Craig Faucette Chief Program Officer



HR Solutions

We deliver the workforce that delivers the goods



Labour Market Information (LMI) Insights





Total Employment ('000) - Trucking and Logistics, Canada, 3-month moving average, 2022



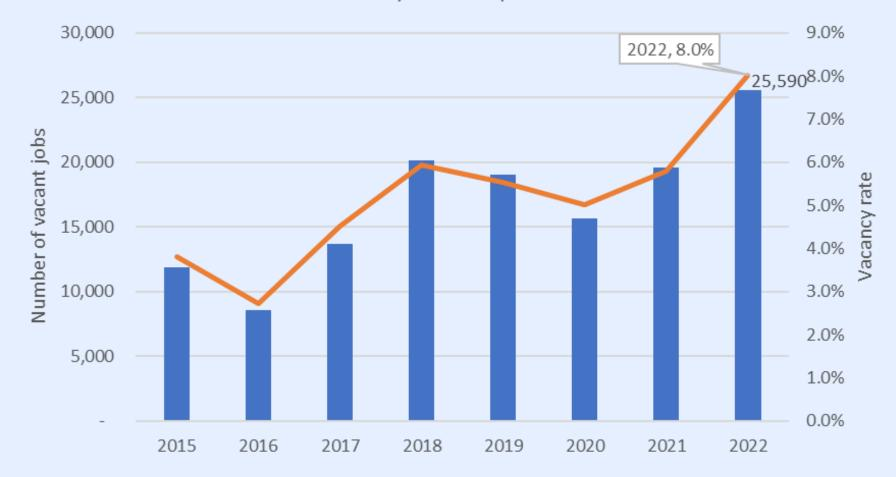


Total Employment ('000) - Transport Truck Drivers (NOC 73300), Canada, 3-month moving average, 2022



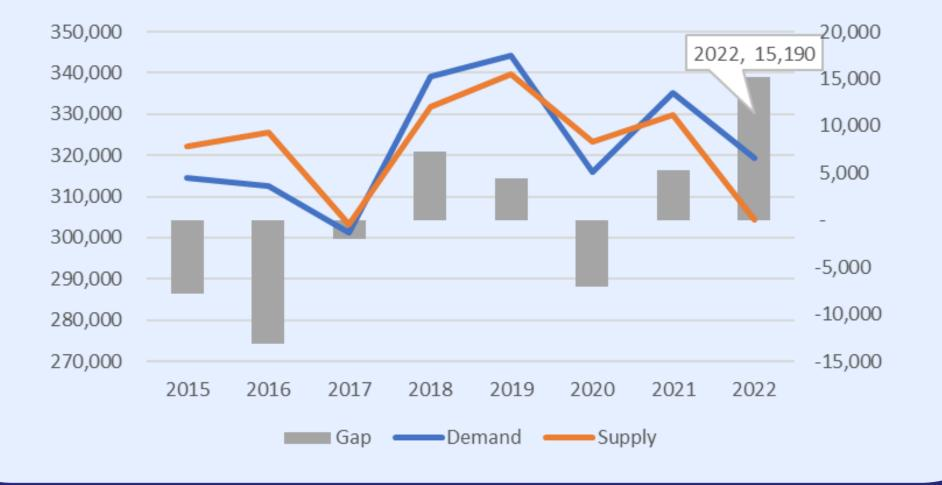


Number of Vacancies and Vacancy rate (%), Transport Truck Drivers, Canada, 2015 - 2022



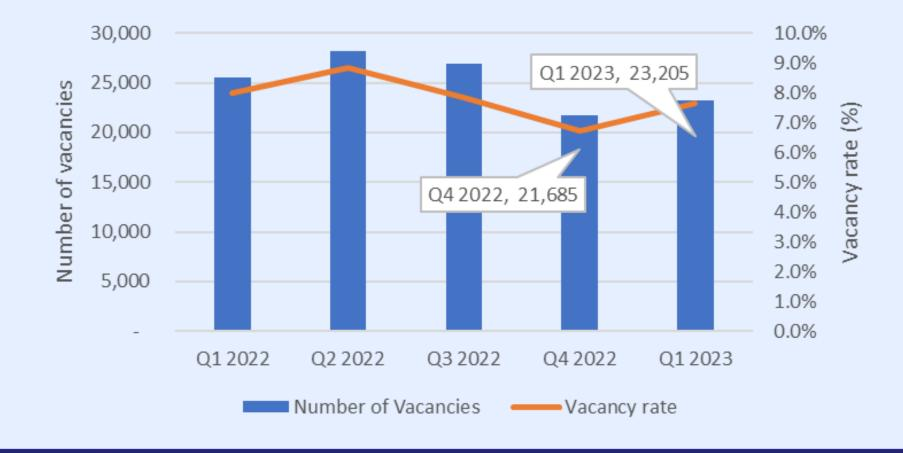


Labour Demand, Supply and Gap, Truck Drivers, Canada, 2015 - 2022





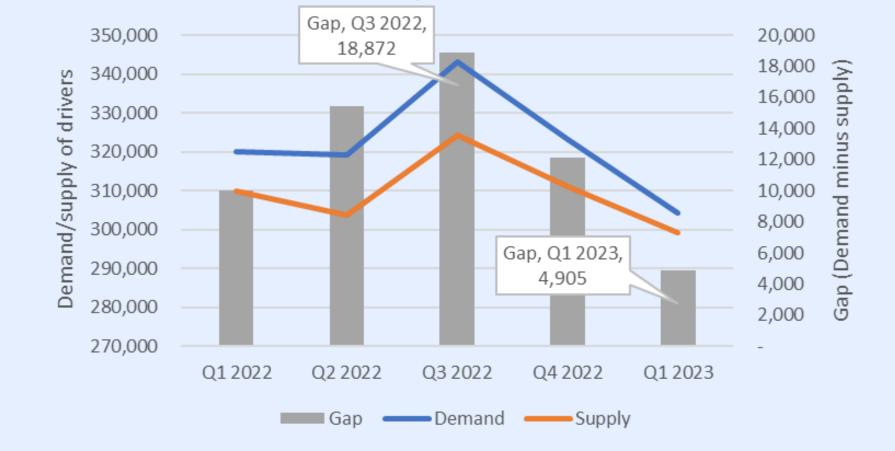
Number of Vacancies and Vacancy rate (%), Transport Truck Drivers, Canada, 2022 and Q1 2023





Labour demand, supply and gap, Transport Truck Drivers (NOC 7511/73300), Canada, 2022 and

Q1 2023

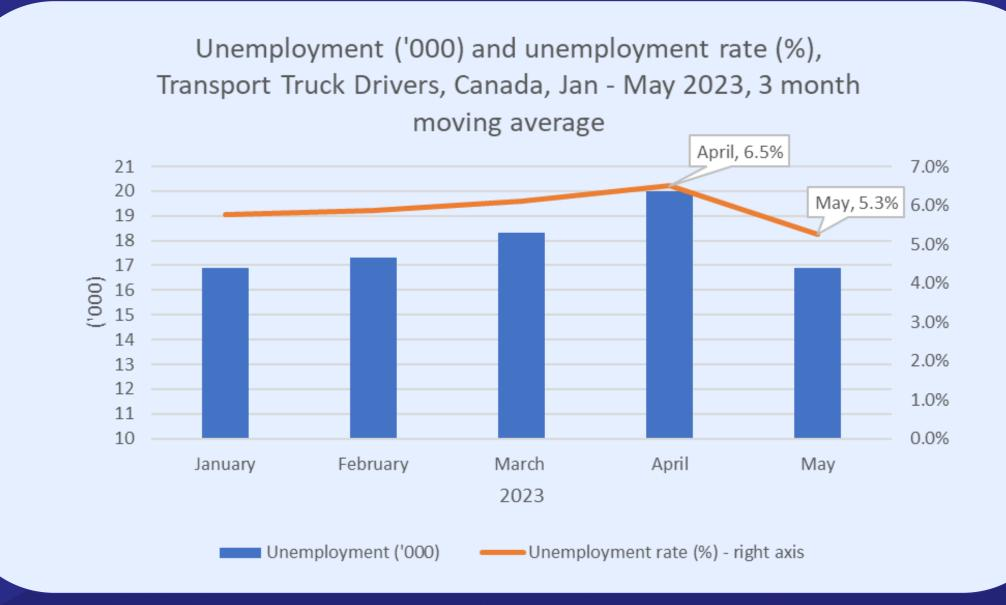




Employment ('000), Transport Truck Drivers, Canada, Jan - May 2023, 3-month moving average









Conclusions

Control Con

Vacancy data for Q2 2023 won't be published until Fall 2023.





CAREER EXPRESSWAY

Connecting employers to new talent

Trucking HR Canada CAREER EXPRESSWAY

https://truckinghr.com/career-expressway-thrc/



Wage Financial Incentive Up to \$10,000




Project Results to Date: (July 11, 2023)

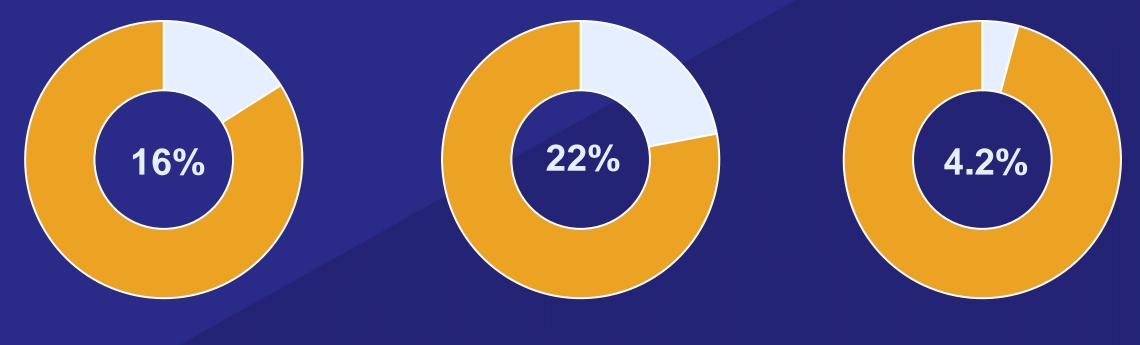
6 57% of driver training grants approved or completed

6 82% of non-driving wage incentives
 approved or completed





Industry Statistics



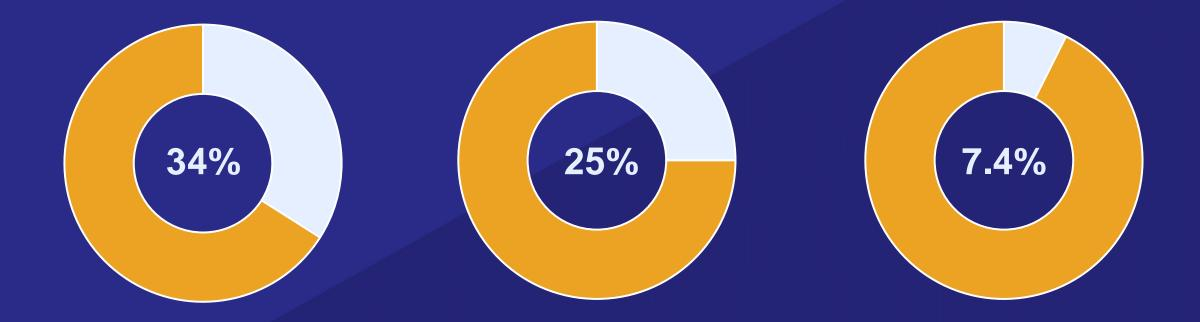
% women

% visible minorities

% female drivers



Career ExpressWay Program Statistics SWSP



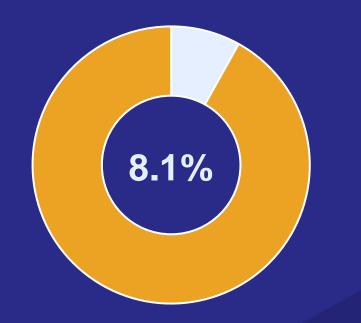
% women (non-driving)

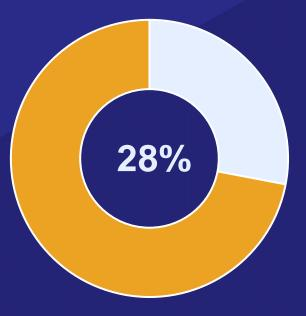
% visible minorities

% female drivers



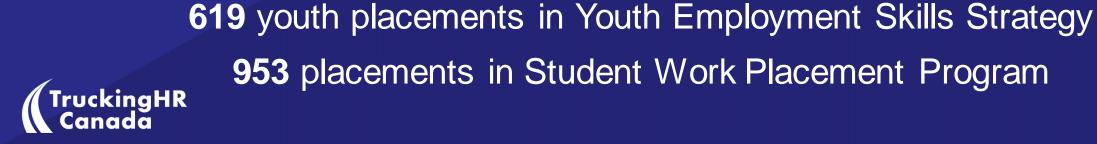
Youth Statistics





% 25 or younger in the industry

% 30 or younger





Keep in touch:



@TruckingHR



Trucking HR Canada

Thank you



truckinghr.com

Join our Newsletter!